# Residential, Commercial & Light Commercial VENTILATION

VENTILATION Lineup


Vn-002 Energy Recovery Ventilato

Vn-004 DX kit for Air handling application:

for VRF Outdoor unit

Vn-006 DX kit for Air handling applications

for Single Split Outdoor Units





Airflow rate (m³/h)									
Energy Recovery Ventilator	UTZ-BD025C		UTZ-BD035C	UTZ-B	D050C	UTZ-BD0800	. UI	UTZ-BD100C	
Connectable capacity class (kW)	5.0 6	.3 8.0	10.0 12	2.5 14.0	20.0	25.0	40.0	50.0	
DX kit for Air handling applications for VRF Outdoor unit	EEV unit UTP-VX30A	Control un UTY-VDGX	t EEV unit	Control unit UTY-VDGX	EEV unit UTP-VX90/	Control unit	EEV unit UTP-VX90A × 2	Control unit	
Connectable capacity class (kW)				2.5 -	22.0				
DX-kit for Air handling applications for Single Split Outdoor Units					nu nu				

UTY-XDZX



# **Energy Recovery** Ventilator



The energy recovery ventilator unit provides energy efficiency for comfort and improved savings.

# Heat exchange ventilation and normal ventilation

### Heat exchange ventilation

When a room is cooled or heated, the exhausted cooling or heating energy is recovered by heat exchange ventilation.

## Normal ventilation

Used when the indoor space does not require cooling or heating, i.e., when there is little temperature difference between the indoor and outdoor environments.

# Energy efficiency and ecology

The use of a counter-flow heat-exchanging element, designed to recover up to 77% of heat from the outgoing air, significantly reduces energy consumption. The air conditioning load is reduced by approximately 20%, which results in substantial savings in energy cost.

# Exhaust air

Outside ai

A high-efficiency counterflow heat-exchanging element is used in the setup.

# Comparison of heat-exchanging elements

Air flows in a straight line through a crossflow element. In contrast, air flows for a longer time (a longer distance) through a counter-flow element to achieve more consistent heat-exchanging performance.



Fujitsu element

(Counter-flow element)

Quiet operation

Significantly lower noise levels are achieved by reducing pressure loss.



# Extended range of external static pressure

The use of a powerful fan motor improves the external static pressure. This allows it to be installed in a variety of buildings.

# Slim design for easier installation

The use of a counter-flow heat-exchanging element made it possible to design a quieter, slimmer unit.



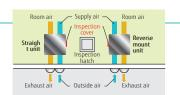






# Reverse-mountable direct air supply and exhaust system

Simplifies the duct design, due to its straight ducts for air supply and exhaust. Since each unit can be mounted facing opposite directions, only one inspection hole is needed for two units. This makes duct work easier and more flexible.



# Simple remote operation

Easy operation with connected liquid crystal switch

- · Power On/Off • On/Off Timer
- · Air volume High/Low · Clean filter display
- Heat exchange ventilation and normal ventilation



# Model: UTZ-BD025C/UTZ-BD035C/UTZ-BD050C/UTZ-BD080C/UTZ-BD100C









UTZ-BD025C UTZ-BD0350 UTZ-BD0500

UTZ-BD080C

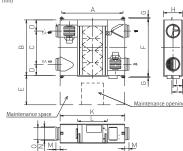
UTZ-BD1000

### Specifications

Rated				250 m²/h	350 m³/h	500 m <sup>2</sup> /h	800 m³/h	1000 m²/h				
Model				UTZ-BD025C	UTZ-BD035C	UTZ-BD050C	UTZ-BD080C	UTZ-BD100C				
Power	source			Single phase, ~220 to 240 V, 50 Hz								
	Input power	(Extra high)/High/Low	W	128/123/96	190/185/168	289/225/185	418/378/295	464/432/311				
	Airflow rate	(Extra high)/High/Low	m³/h	250/25/190	350/350/240	500/500/440	800/800/630	1,000/1,000/700				
ge (	External static pressure	(Extra high)/High/Low	Pa	105/95/45	140/60/45	120/60/35	140/110/55	105/80/75				
Exchange ntilation	Temperature exchange efficiency	(Extra high)/High/Low	%	75/75/77	75/75/78	75/75/76	75/75/76	75/75/79				
Heat E Venti	Energy exchange efficiency cooling	(Extra high)/High/Low	%	63/63/65	66/66/71	62/62/64	65/65/68	65/65/70				
至	Energy exchange efficiency heat pump	(Extra high)/High/Low	%	70/70/72	69/69/73	67/67/69	71/71/74	71/71/ 76				
	Sound pressure level	(Extra high)/High/Low	dB*	31.5/30.5/26.5	33.0/31.0/25.5	37.5/35.5/32.5	37.5/37.0/34.5	38.5/37.5/34.5				
_ 5	Input power	(Extra high)/High/Low	W	128/123/96	190/185/168	289/225/185	418/378/295	464/432/311				
Normal	Airflow rate	(Extra high)/High/Low	m³/h	250/25/190	350/350/240	500/500/440	800/800/630	1,000/1,000/700				
Norma /entilati	External static pressure	(Extra high)/High/Low	Pa	105/95/45	140/60/45	120/60/35	140/110/55	105/80/75				
~ »	Sound pressure level	(Extra high)/High/Low	dB*	31.5/30.5/26.5	33.0/31.0/25.5	38.5/38.0/32.5	37.5/37.0/34.5	40.5/39.5/36.5				
Dimen	sions	$W \times D \times H$	mm	882 × 599 × 270	1,050 × 804 × 317	1,090 × 904 × 317	1,322 × 884 × 388	1,322 × 1,134 × 388				
Weigh	t		kg	29	49	57	71	83				
Outlet	duct diameter		mm	150	150	200	250	250				
Operal	ting range		°C	-10 to 40	-10 to 40	-10 to 40	-10 to 40	-10 to 40				
Махіп	ium humidity		%	85	85	85	85	85				

<sup>\*</sup> Noise level measured 1.5 m below the center of the unit

### Dimensions



Α	810	978	1,018	1,250	1,250
В	599	804	904	884	1,134
C	315	580	640	428	678
D	142	112	132	228	228
Е	600	600	600	600	600
F	655	860	960	940	1,190
G	19	19	19	19	19
Н	270	317	317	388	388
- 1	135	159	159	194	194
J	159	182	182	218	218
K	882	1,050	1,090	1,322	1,322
L	414	470	470	612	612
M	95	70	70	85	85
N	Ø164	Ø164	Ø210	Ø258	Ø258
0	Ø144	Ø144	Ø194	Ø242	Ø242

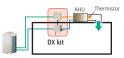
Vn-002

# DX kit for Air handling applications for VRF Outdoor unit

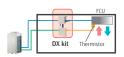


With these kits, air handling units (AHUs) and fan coil units (FCUs) from other manufacturers can be incorporated into Fujitsu General VRF systems, or one AHU can be connected to one Fujitsu General VRF dedicated outdoor unit to control outdoor ventilation and room temperatures.

# Multiple temperature sensors optimally control an Air handling unit and a fan coil unit.

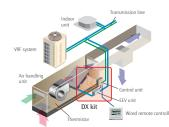


When connected to an Air handling unit, the temperature of supply air is controlled by a discharge air sensor.



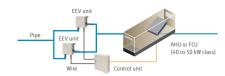
When connected to a fan coil unit, the room temperature is controlled by the discharge air sensor.

### Application as part of a VRF system



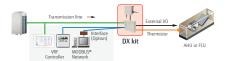
# Supports a wide range of capacity classes

- Two EEV units can be connected in parallel to large-capacity units of up to 20 HP (50 kW). (UTP-LX180A separation tube required)
- Connectable capacity range: 5 kW to 50 kW



# A variety of control options that meet application requirements

Central control enabled by our VRF controllers or central management controllers



Central control from external controllers



# Summary of functions

# Inputs

- On/Off
- Setting temperature
- Capacity demand
- Heating/Cooling operation modes
- Fault information

## Outputs

- On/Off indication
- Fan On/Off indication • Thermostat On/Off indication
- Defrost indication
- Fault indication

MODBUS® Control

Can be controlled via a

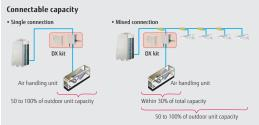
MODBUS®-enabled BMS using an optional interface.

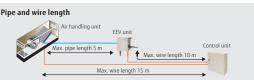
# Installation requirements

- · Connectable VRF Series: All VRF Series
- Capacity range of connectable DX kit systems with outdoor units: 50 to 100% of capacity
- Capacity range of connectable DX kit systems with indoor units: 30% or less of capacity
- Max. wire length from a control unit: 10 m
- Max. pipe length between EEV unit and indoor unit: 5 m
- A control unit (IP54 class) and an EEV unit can be installed outdoors.

# Optional separation tube to connect two EEV units:







Control unit: UTY-VDGX
EEV unit: UTP-VX30A/UTP-VX60A/UTP-VX90A



### Specifications

Connectable capacity of	lass		5.0 kW	6.3 kW	8.0 kW	10.0 kW	12.5 kW	14.0 kW	20.0 kW	25.0 kW	40.0 kW	50.0 kW
Capacity	Cooling	kW	5.6	6.3	8.0	10.0	12.5	14.0	22.4	25.0	40.0	50.4
Сарасну	Heating	N.VV	6.3	7.1	9.0	11.2	14.0	16.0	25.0	28.0	45.0	56.5

UTY-VDGX
z 230/1/50
400 × 400 × 120
H

EEV unit		UTP-VX30A	UTP-VX60A	UTP-VX90A	UTP-VX90A × 2			
Connection pipe diameter (Liquid)		Ø9.53	Ø12.70	Ø12.70	Ø12.70			
Dimensions (H × W × D)	mm		160 × 220 × 90					

Note: Specifications are based on the following conditions.
Cooling: Indoor temperature of 27\*CDB/19\*CWB, and outdoor temperature of 35\*CDB/24\*CWB.
Heating: Indoor temperature of 20\*CDB/15\*CWB), and outdoor temperature of 7\*CDB/6\*CWB.
Pipe length: 7.5 m Voltage: 230 [V].

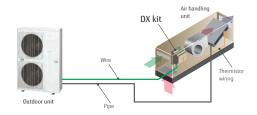
# DX kit for Air handling applications for Single Split Outdoor Units



With this kit, other manufacturers' Air handling units (AHUs) and fan coil units (FCUs) can be incorporated into Fujitsu General Split outdoor units.

# Flexible connectivity

This kit allows connections to third-party equipment. This control unit can also be used in conjunction with Fujitsu General single-split outdoor units, providing a perfect solution when a stand-alone Air handling unit is needed.



# Supports a wide range of capacity classes

Capable of connecting large capacities in the range of 2.5 kW to 22.0 kW (Nominal)  $\,$ 



# Mobile devices allow for operation from anywhere

Can be operated and managed remotely using your smartphone or tablet.



# Summary of functions

# Inputs

- On/Off
- Heating/Cooling operation modes
- Capacity demand (analogue 0 to 10 V)
- Heat exchanger temperature

# Outputs


- Status of Compressor, Defrost, and Errors (Potential free relays)
- Status indicator with LED

# Wireless LAN Control

Wireless LAN control through cloud connectivity enables secure remote monitoring and control from anywhere.

# Easy installation

- Compact DIN rail mountable enclosure for easy installation
- No expansion devise required
- · No separate external power supply required



# Model: UTY-XDZX



# Specifications

R41	I0A	mod	le	١

ВТИ													90
Capacity (Nominal)	Cooling	kW	3.5	4.3	5.2	6.8	8.5	9.4	12.1	13.3	15.0	19.0	22.0
Capacity (Nonlinal)	Heating	KVV	4.1	5.0	6.0	7.8	10.0	10.8	13.3	15.8	18.0	22.4	27.0

ВТИ			09	12	14	18	22	24	30	36	45	54
Capacity (Nominal)	Cooling	kW	2.5	3.5	4.3	5.2	6.0	6.8	8.5	9.4	12.1	13.3
Capacity (Nonlina)	Heating	K.VV	3.2	4.1	5.0	6.0	7.0	7.5	10.0	10.8	13.3	15.8

Model name		UTY-XDZX
Power source	V/Ø/Hz	230/1/50
Dimensions (H × W × D)	mm	90.2 × 53.3 × 57.5
Weight	g	110

Note: Specifications are based on the following conditions.

Cooling: Indoor temperature of 27\*CDB/9\*CWB, and outdoor temperature of 35\*CDB/24\*CWB.

Heating: Indoor temperature of 20\*CDB/15\*CWB), and outdoor temperature of 7\*CDB/6\*CWB.

Pipe length: 5.0 m Voltage: 230 [V].

Vn-006 Vn